## CITY OF BESSEMER CONSOLIDATED ANNUAL PERFORMANCE AND EVALUATION REPORT (CAPER)

2022



Submitted to the U.S. Department of Housing and Urban Development

#### **CR-05** - Goals and Outcomes

#### Progress the jurisdiction has made in carrying out its strategic plan and its action plan. 91.520(a)

This could be an overview that includes major initiatives and highlights that were proposed and executed throughout the program year.

The City of Bessemer as an entitlement community under the Community Development Block Grant (CDBG) program made progress towards achieving objectives identified in its 2020-24 strategic plan and its FY22 Annual Action Plan.

The City used CDBG and CDBG-CV funds in PY22 to invest in the following:

- public improvements/facilities
- housing rehabilitation/stability for the elderly
- public service programs to prevent, prepare and respond to CV-19
- Administration.

All programs met HUD's criteria of benefit to low-and-moderate income persons. A total of 14 seniors and disabled residents in Bessemer - described as those 62 and older - were assisted with emergency housing grants in PY22. Through this portion of the Strategic Plan period, the City has assisted some 38 seniors/disabled with repairs through Year 3 of the Consolidated Plan period. The repair program provides emergency home repair and improvement assistance to elderly, low-to-moderate income, homeowners or disabled low-to-moderate income homeowners, regardless of age, and dependent resident family members who are disabled. Typical repairs to senior homes in FY22 included repairs and replacements of roofs, improvement in ADA accessibility, and improvements to electrical and plumbing systems which allowed the homeowner to meet local codes and age in place while enjoying a safe and clean living environment. A portion of the City's CDBG funding was used for lead testing on some assisted properties and delivery of the program by City staff.

The City completed a \$1 million public improvement resurfacing project with CDBG funds in the third and fourth quarters of PY22. The public improvement project was an amendment to the Consolidated Plan and resulted in neighborhood improvements in at least five different areas, encompassing one subdivision, four avenues, and three streets located throughout the City. All resurfaced streets were in LMI neighborhoods. An estimated 4600 persons received direct or indirect benefits from the project. Through the Strategic Plan period, some 19,455 persons have benefitted from CDBG-related public improvement/facility projects.

In addition, the City used its allotment of CDBG-CV funds to provide meals to seniors through a partnership with the United Way of Central Alabama's Meals on Wheels program. A total of 116 seniors received daily and weekend meals between June 1, 2022, and the close of the program in February 2023 as an additional safeguard to seniors to *prevent, prepare and respond* to the impacts of COVID-19 in Bessemer. An additional CDBG-CV program designed to assist microenterprises was completed in Quarter 1 of FY22. Though not identified in the Strategic Plan, the numbers are positive.

Finally, the City used a portion of its FY22 funding to provide for program administration, including oversight of public improvement projects and coordination with other state and local agencies and partners to identify future activities which could help it achieve its Strategic Plan goals.

# Comparison of the proposed versus actual outcomes for each outcome measure submitted with the consolidated plan and explain, if applicable, why progress was not made toward meeting goals and objectives. 91.520(g)

Categories, priority levels, funding sources and amounts, outcomes/objectives, goal outcome indicators, units of measure, targets, actual outcomes/outputs, and percentage completed for each of the grantee's program year goals.

Goal	Category	Sourc e / Amou nt	Indicato r	Unit of Measur e	Expec ted – Strate gic Plan	Actual – Strateg ic Plan	Perc ent Com plet e	Expe cted – Progr am Year	Actu al – Progr am Year	Percent Complet e
Delivery Costs	Affordable Housing Non- Housing Communit y Developm ent	CDBG: \$	Public service activitie s for Low/Mo derate Income Housing Benefit	Househ olds Assisted	0	0				
Delivery Costs	Affordable Housing Non- Housing Communit Y Developm ent	CDBG: \$	Facade treatme nt/busin ess building rehabilit ation	Business	10	0	0.00 %			
Delivery Costs	Affordable Housing Non- Housing Communit Y Developm ent	CDBG: \$	Homeo wner Housing Added	Househ old Housing Unit	5	0	0.00 %			
Delivery Costs	Affordable Housing Non- Housing Communit Y Developm ent	CDBG: \$	Homeo wner Housing Rehabili tated	Househ old Housing Unit	30	38	126. 67%	15	14	93.33%

Delivery Costs	Affordable Housing Non- Housing Communit Y Developm ent	CDBG: \$	Jobs created/ retained	Jobs	8	0	0.00 %			
Delivery Costs	Affordable Housing Non- Housing Communit Y Developm ent	CDBG: \$	Business es assisted	Business es Assisted	8	0	0.00 %			
Emergen cy Repair Grants (EN)	Affordable Housing	CDBG: \$	Homeo wner Housing Rehabili tated	Househ old Housing Unit	30	38	126. 67%	15	14	93.33%
Emergen cy Repair Grants (EN)	Affordable Housing	CDBG: \$	Direct Financia I Assistan ce to Homebu yers	Househ olds Assisted	0	0				
Emergen cy Repair Grants (EN)	Affordable Housing	CDBG: \$	Homele ssness Preventi on	Persons Assisted	0	0				
Historic Facade Grants (EN)	Non- Housing Communit Y Developm ent	CDBG: \$	Facade treatme nt/busin ess building rehabilit ation	Business	10	0	0.00 %			
Historic Facade Grants (EN)	Non- Housing Communit Y Developm ent	CDBG: \$	Business es assisted	Business es Assisted	10	0	0.00 %			

Program Administr ation	Administr ation	CDBG: \$	Public Facility or Infrastru cture Activitie s other than Low/Mo derate Income Housing Benefit	Persons Assisted	26530	19455	73.3 3%	1000 0	4615	46.15%
Program Administr ation	Administr ation	CDBG: \$	Public service activitie s other than Low/Mo derate Income Housing Benefit	Persons Assisted	0	0		25	116	464.00%
Program Administr ation	Administr ation	CDBG: \$	Public service activitie s for Low/Mo derate Income Housing Benefit	Househ olds Assisted	0	0				
Program Administr ation	Administr ation	CDBG: \$	Facade treatme nt/busin ess building rehabilit ation	Business	10	0	0.00 %			
Program Administr ation	Administr ation	CDBG: \$	Homeo wner Housing Added	Househ old Housing Unit	5	0	0.00 %			

Program Administr ation	Administr ation	CDBG: \$	Homeo wner Housing Rehabili tated	Househ old Housing Unit	30	38	126. 67%	15	14	93.33%
Program Administr ation	Administr ation	CDBG: \$	Jobs created/ retained	Jobs	2	0	0.00 %			
Program Administr ation	Administr ation	CDBG: \$	Business es assisted	Business es Assisted	2	10	500. 00%			
Public Facilites ( EN)	Non- Housing Communit y Developm ent	CDBG: \$	Public Facility or Infrastru cture Activitie s other than Low/Mo derate Income Housing Benefit	Persons Assisted	26530	19455	73.3 3%			
Public Improve ment	Non- Housing Communit y Developm ent	CDBG: \$	Public Facility or Infrastru cture Activitie s other than Low/Mo derate Income Housing Benefit	Persons Assisted	0	0				
Public Improve ment	Non- Housing Communit y Developm ent	CDBG: \$	Public service activitie s other than Low/Mo derate Income Housing Benefit	Persons Assisted	26530	0	0.00 %			

Public Improve ment ( EN)	Non- Housing Communit y Developm ent	CDBG: \$	Public Facility or Infrastru cture Activitie s other than Low/Mo derate Income Housing Benefit	Persons Assisted	26530	4615	17.4 0%	1000 0	4615	46.15 %	
------------------------------------	---	-------------	--	---------------------	-------	------	------------	-----------	------	------------	--

Table 1 - Accomplishments – Program Year & Strategic Plan to Date

## Assess how the jurisdiction's use of funds, particularly CDBG, addresses the priorities and specific objectives identified in the plan, giving special attention to the highest priority activities identified.

Priority areas outlined in the Strategic Plan acted upon in the FY22 year included Housing Grants and Public Facilities/Improvements.

The City expended \$205,765.80 towards the senior grants, with \$124,815 (or \$8,900 per grant) in direct assistance and another \$80,950.80 in housing delivery costs for the operation of the program. This accounted for 16.5% of FY22 funding expenditures other than planning/administration costs. The CDBG Resurfacing activity met the high priority nned of public facility/improvement in the Plan and accounted for 84.4% of non-planning/admin costs in FY22. Approximately \$78,749.32 was expended for planning/administration in FY22, another priority area outlined in the Plan. Two other high-priority areas (Housing Rehabilitation Loans and Economic Development Loans) have been suspended indefinitely.

CR-10 - Racial and Ethnic composition of families assisted

	CDBG
White	23
Black or African American	107
Asian	0
American Indian or American Native	0
Native Hawaiian or Other Pacific Islander	0
Total	130
Hispanic	0
Not Hispanic	130

Describe the families assisted (including the racial and ethnic status of families assisted). 91.520(a)

#### Table 2 – Table of assistance to racial and ethnic populations by source of funds

#### Narrative

The majority of families assisted under this category were families assisted through the City's CDBG-CV partnership with the United Way of Central Alabama/Meals on Wheels. The City used its CDBG-CV allocation to assist homebound seniors with meal delivery to mitigate exposure to COVID. Distribution of assistance conformed closely to the City's overall demographic breakdown as 80 percent of the beneficiaries were black, while 73 percent of the City's overall population is black. The remaining 20 percent were white, which conforms to the overall population representation for White residents of 22 percent. A total of 13 blacks and 1 white were assisted under the emergency housing repair grant program.

#### CR-15 - Resources and Investments 91.520(a)

#### Identify the resources made available

Source	Resources Made	Amount Expended
	Available	During Program Year
public - federal	1,788,291	1,516,557
		Available

Table 3 - Resources Made Available

#### Narrative

The City relied upon a combination of FY22, prior years entitlement and program income, and CDBG-CV funds to fund activities in PY22. A substantial amendment to the FY21 plan provided additional funds of \$500,000 through the conversion of Revolving Loan Funds to program income for activities carried out in PY22. The annual allocation of funds and program income accounted for \$1.24 million in funding for activities. Approximately \$152,524 in undisbursed CDBG-CV funds were available at the start of the program year. The City disbursed approximately \$147,888.59 in CDBG-CV funds for activities meant to prepare, prevent and respond to COVID-19, leaving a balance of \$4635.52 for CDBG-CV administration. All funding disbursed in FY22 totaled approximately \$1.5 million. The City ended the year with \$267098.28 in unexpended funds, not including the CDBG-CV funds remaining for administration.

#### Identify the geographic distribution and location of investments

Target Area	Planned Percentage of Allocation	Actual Percentage of Allocation	Narrative Description
Bessemer, Alabama	100	100	City Limits

#### Table 4 – Identify the geographic distribution and location of investments

#### Narrative

The majority of the programs authorized by the City in PY22 were available city-wide. Costs for program administration, emergency repair grants, housing delivery, and lead-paint testing were available across the City, so long as activities qualified as benefitting low-to-moderate income households and individuals. The CDBG-CV activities were available across the City as the program was aimed at seniors, a clientele viewed by HUD as LMI. The City used approximately 59% of its total available funding in FY22 for public improvements targeted at LMI neighborhoods located near the City's core. This had been a target area for resources identified in the City's Strategic Plan.

#### Leveraging

Explain how federal funds leveraged additional resources (private, state and local funds), including a description of how matching requirements were satisfied, as well as how any publicly owned land or property located within the jurisdiction that were used to address the needs identified in the plan.

All projects and activities were fully funded through the CDBG program. There was no leveraging of private, state, or local funds and no publicly-owned land or property was used for activities.

#### CR-20 - Affordable Housing 91.520(b)

Evaluation of the jurisdiction's progress in providing affordable housing, including the number and types of families served, the number of extremely low-income, low-income, moderate-income, and middle-income persons served.

	One-Year Goal	Actual
Number of Homeless households to be		
provided affordable housing units	0	0
Number of Non-Homeless households to be		
provided affordable housing units	15	14
Number of Special-Needs households to be		
provided affordable housing units	0	0
Total	15	14

Table 5 – Number of Households

	One-Year Goal	Actual
Number of households supported through		
Rental Assistance	0	0
Number of households supported through		
The Production of New Units	0	0
Number of households supported through		
Rehab of Existing Units	15	14
Number of households supported through		
Acquisition of Existing Units	0	0
Total	15	14

Table 6 – Number of Households Supported

# Discuss the difference between goals and outcomes and problems encountered in meeting these goals.

The City aimed in PY22 to assist 15 households with emergency repair. The City managed to assist 14 seniors, many of whom were female heads of households, through the emergency repair grant program.

#### Discuss how these outcomes will impact future annual action plans.

The number of families assisted through the emergency housing grant program is consistent with prior years of the program and therefore no changes in annual allocations are expected. There remains a high demand for the grant program, so some additional funding may be directed to assist more seniors/disabled.

Include the number of extremely low-income, low-income, and moderate-income persons served by each activity where information on income by family size is required to determine the eligibility of the activity.

Number of Households Served	CDBG Actual	HOME Actual
Extremely Low-income	8	0
Low-income	6	0
Moderate-income	0	0
Total	14	0

Table 7 – Number of Households Served

#### **Narrative Information**

The City assisted 8 extremely low-income households through its emergency repair grant program in PY22. Of the extremely low-income households, half were female heads of households. Another 6 households qualified as low-income, of which 3 were listed as being headed by female heads of households. None of the clients assisted in PY22 were from moderate-income households.

#### CR-25 - Homeless and Other Special Needs 91.220(d, e); 91.320(d, e); 91.520(c)

# Evaluate the jurisdiction's progress in meeting its specific objectives for reducing and ending homelessness through:

## Reaching out to homeless persons (especially unsheltered persons) and assessing their individual needs

The City undertook a Point in Time count in PY22 in partnership with the One Roof organization. A small number of homeless persons (especially unsheltered persons) were identified, but it was difficult to assess their needs as the homeless population appeared migratory and not confined to the City. In addition, staff met with local agencies and interests that support the homeless and unsheltered persons in the Bessemer area, but was unable to secure cooperation in time to be recorded in this report. Funding was set aside for Public Services in the FY22 AAP but was not initialized due to limited staffing, lack of assistance from local agencies, and a need for the City to update its subrecipient policies and procedures. Efforts will continue in this area in PY23.

#### Addressing the emergency shelter and transitional housing needs of homeless persons

Currently, there are no emergency shelters or transitional housing units available in Bessemer to meet the needs of homeless persons. The only emergency shelters and transitional housing units are available through agencies based in neighboring Birmingham, although Bessemer residents in need of transitional housing or emergency shelter are often taken to those locations. The City has sought to work with agencies to better serve residents of Bessemer in need of such services. The City was a signator on the Continuum of Care's funding application to HUD in the 2nd/3rd quarter of PY22 for an *Unsheltered Planning Project* which will serve residents of Bessemer in addition to other members of the CoC.

Helping low-income individuals and families avoid becoming homeless, especially extremely lowincome individuals and families and those who are: likely to become homeless after being discharged from publicly funded institutions and systems of care (such as health care facilities, mental health facilities, foster care and other youth facilities, and corrections programs and institutions); and, receiving assistance from public or private agencies that address housing, health, social services, employment, education, or youth needs

Due to limited funding, the City sought to expand its partnerships and plan for improved progress in this area for FY23. The Bessemer City Council set aside \$1 million in federal American Rescue Plan funding in the 4th quarter of FY22 which will be used to provide emergency assistance to low-income individuals and families and to assist other qualified candidates in avoiding homelessness. Although not CDBG funds, the City will begin leveraging the additional federal funds in the 3rd quarter of FY23 to assist atrisk families.

In addition, the City began discussions in the 4th quarter of FY22 with a potential social services subrecipient on a temporary office location in Bessemer which could be used to provide further assistance to families and individuals at-risk of becoming homeless. The subrecipient and City have discussed using a portion of the City's FY23 Public Service dollars to assist qualified individuals and families.

Helping homeless persons (especially chronically homeless individuals and families, families with children, veterans and their families, and unaccompanied youth) make the transition to permanent housing and independent living, including shortening the period of time that individuals and families

# experience homelessness, facilitating access for homeless individuals and families to affordable housing units, and preventing individuals and families who were recently homeless from becoming homeless again

The city did not report any progress in this area in FY22 due to limited data. No data was available on chronically homeless individuals and families. The City coordinated with One Roof for a PIT count in January 2023. Some data existed on families with children who were homeless based on reports submitted to the state Board of Education by the Bessemer City Schools system under the McKinley-Vento Act. The City is reviewing this data but notes some differences in definitions of homelessness for families with children between HUD and other federal agencies. In addition, there exists limited data on veterans and their families and unaccompanied youth in Bessemer to accurately identify programs and activities to help families which fall into these categoriesmake the transition to permanent housing and independent living, including shortening the time that individuals and families experience homelessness, facilitating access for homeless individuals and families to affordable housing units and preventing individuals and families who were recently homeless from becoming homeless again.

#### CR-30 - Public Housing 91.220(h); 91.320(j) Actions taken to address the needs of public housing

The city has worked cooperatively with the Bessemer Housing Authority to address the needs of residents and management. The city of Bessemer, through the Office of the Mayor, appoints members to the Bessemer Housing Authority's Board of Directors. In addition, the city works cooperatively with the BESHA when developing plans to address the needs of extremely low-income and low-income persons. The city and BESHA began working on the development of new housing at Southside Homes and the City used federal EPA Brownfield funds in PY22 to assist with the identification of any potential environmental hazards at the development. In addition, the City and PHA communicated on another potential site redevelopment at Kate Waller Homes. Finally, the City and Housing Authority communicated on two other notable projects: a Neighborhood Revitalization Strategy Area (NRSA) application to HUD and the YouthBuild Grant received by the BESHA in the third quarter of PY22.

## Actions taken to encourage public housing residents to become more involved in management and participate in homeownership

The Bessemer Housing Authority has an active Resident Advisory Board. The Board meets monthly and provides input to BESHA officials on matters of concern to residents and provides comments on BESHA's annual and five-year plans.

The BESHA has an established Family Self-Sufficiency (FSS) program aimed at assisting housing residents in transitioning from public housing to self-sustainability, including homeownership. The city of Bessemer has agreed to partner in this effort by identifying properties for which the BESHA can build new housing units or acquire units for rehabilitation for residents who have successfully become homeowners.

#### Actions taken to provide assistance to troubled PHAs

The Bessemer Housing Authority is not a troubled agency.

#### CR-35 - Other Actions 91.220(j)-(k); 91.320(i)-(j)

# Actions taken to remove or ameliorate the negative effects of public policies that serve as barriers to affordable housing such as land use controls, tax policies affecting land, zoning ordinances, building codes, fees and charges, growth limitations, and policies affecting the return on residential investment. 91.220 (j); 91.320 (i)

The City of Bessemer's 2020 Analysis of Impediments did not identify any land use controls, tax policies, zoning ordinances, building codes, fees, growth limitations, and policies affecting the return on residential investments which were barriers to affordable housing. The AI identified other areas of concern which could be deemed as barriers to affordable housing. These were primarily related to affordable housing stock, knowledge of credit, transportation challenges, and the ability to work with financial institutions. The City has worked to expand the supply of affordable housing through partnerships in PY22 and through on-going rehabilitation of senior-owned housing. Habitat for Humanity of Greater Birmingham began the development of a new subdivision in the southern part of the City which will increase the number of affordable homes in the Bessemer area by at least 125. The City has assisted in this effort through expedited zoning and building permit requests. In addition, the City's Planning and Zoning board and City Council approved a rezoning of up to 300 new affordable housing units in PY22. The City also began working with the Bessemer Housing Authority in FY22 on revitalization efforts for new housing at Southside Homes and Kate Waller Homes.

#### Actions taken to address obstacles to meeting underserved needs. 91.220(k); 91.320(j)

The city of Bessemer has several Census tracts which would qualify as areas of the underserved. The City has focused on directing funding into these areas to provide lifts to residents. A good example was the public improvement project of PY22. The city has not identified any obstacles to meeting underserved needs but is constantly reviewing policies, procedures, operations, and partnerships which could improve its ability to communicate and meet the needs of the underserved. For example, the City began working with the Alabama Department of Economic and Community Affairs in FY22 on broadband expansion in an attempt to improve accessibility for its underserved communities. Efforts will continue into FY23.

#### Actions taken to reduce lead-based paint hazards. 91.220(k); 91.320(j)

The city tests for lead-paint hazards in homes under the Emergency Repair Housing Grant program when needed. As part of its emergency housing grant program, the city notifies all participants of the dangers of lead-based paint by disclosure of the possible presence of lead-based paint in the home and the impacts it will have on young children. Contractors working under the city's CDBG program are required to have all required certifications for the proper abatement of lead-based paint hazards.

#### Actions taken to reduce the number of poverty-level families. 91.220(k); 91.320(j)

The city of Bessemer has experienced tremendous job growth in recent years and has sought economic development and job creation as a means of reducing the number of poverty-level families. The job market in the City is flourishing. However, the poverty rate remains stubbornly high in some areas. Some of these challenges can be tied to educational attainment in the city. Census data shows the total percentage of persons over age 25 in Bessemer with a high school diploma/equivalent or higher is just 83.1 percent, compared to a state average of 86.1 percent and a national average of 88 percent for this

same age group. The percentage of persons in the city with a bachelor's degree or higher is just 14.4 percent, compared to 25.5 percent for the state of Alabama and 32.1 percent for the United States. These figures will continue to put Bessemer at a disadvantage. The Bessemer Housing Authority recently was awarded a Youthbuild grant and has agreed to work with the City to find participants in the program. Housing Authority officials say a total of 13 persons had enrolled in the program.

#### Actions taken to develop institutional structure. 91.220(k); 91.320(j)

In PY22, City departments actively engaged to identify needs and gaps in services which can be filled by CDBG funds. Integration with the city's Finance Department improved in PY22, resulting in better collaboration on the financial management of the city's CDBG grant. In addition, policies and procedures were reviewed in PY22 to identify weaknesses and areas for improvement.

# Actions taken to enhance coordination between public and private housing and social service agencies. 91.220(k); 91.320(j)

The city of Bessemer's non-profit sector is limited in terms of agencies able to work within the city to address private housing and social services. The city has maintained a policy of working with agencies based in the City and those who operate regionally to enhance coordination between public and private housing and social service agencies. The City was involved in planning by the Bessemer Housing Authority for its planned redevelopment of the Southside Homes community and assisted with environmental assistance in the proposed redevelopment at Kate Waller Homes. The city also began collaborating with the Bessemer Redevelopment Corporation on planned new housing in the Northside community. The City has worked with Habitat for Humanity of Greater Birmingham on the development of a new subdivision that will include affordable housing, as well as homes within LMI neighborhoods.

In addition, the Community Development Department works with the Community Action Agency of Northeast Alabama. The agency's mission is service to low-income and impoverished families. The City worked with the United Way of Central Alabama as part of its CDBG-CV funding to identify and assist elderly residents with repairs that fell outside the scope of city services. The City anticipates continuing and strengthening such partnerships in PY23.

## Identify actions taken to overcome the effects of any impediments identified in the jurisdictions analysis of impediments to fair housing choice. 91.520(a)

The city has made some progress in addressing issues identified in its analysis of impediments to fair housing choice.

• Renew efforts to address housing affordability and reduce housing costs among lower-income residents.

The city has continued working with agencies both private and public to expand the supply of affordable housing in Bessemer. This includes work with social service programs aimed at weatherization. CDBG funding has not been allocated as of this date to these efforts.

- Pursue efforts to improve the supply of affordable, quality housing in Bessemer.
- Several projects have either started or proposed to increase the supply of affordable housing in

Bessemer. Habitat for Humanity of Greater Birmingham completed the first set of new homes which will be part of a new subdivision in the City in PY22. The city of Bessemer sold its former City Hall Building to a development partnership of Milwaukee-based Scott Crawford Inc. and Cardinal Capital is in the final quarter of 2020 and the developer has outlined plans for 40 new market-rate units within the city's downtown.

- The Bessemer Redevelopment Corporation worked with the City in PY22 to identify sites for new housing construction in lower-income neighborhoods. The non-profit began work on two new houses in Bessemer's Southside community in PY22 and continues to plan for new housing within the City's Northside community. The city collaborated with the Bessemer Housing Authority on the redevelopment of the Southside Homes Public Housing Community and the Agency's proposed redevelopment of Kate Waller Homes. Finally, the city submitted an NRSA application to HUD in PY22 in hopes of creating more affordable housing opportunities within the proposed designation area.
- Pursue programs aimed at providing Bessemer residents with education relative to Fair Housing, financial management, and creditworthiness, as a means to expand opportunity and impact housing stability.

Mayor Kenneth Gulley proclaimed April 2023 as Fair Housing Month in the city of Bessemer in coordination with the Birmingham Association of Realtors. The proclamation was made to draw attention to Fair Housing issues and inform residents of their rights under the Fair Housing Act.

• Seek to connect public transportation, housing, and employment opportunities being produced in the city.

The city continued working with the Birmingham-Jefferson County Transit Authority on improving transit options, including the possibility of using CDBG funds to install new bus shelters in lower-income neighborhoods. Planned redeployment of bus stops and improvements at bus stop locations in the City will be revisited in PY23.

#### CR-40 - Monitoring 91.220 and 91.230

# Describe the standards and procedures used to monitor activities carried out in furtherance of the plan and used to ensure long-term compliance with requirements of the programs involved, including minority business outreach and the comprehensive planning requirements

The City of Bessemer's Department of Economic and Community Development has committed to reviews of annual plan goals and projects quarterly, with additional reviews as required. The department provides periodic updates to the Mayor and City Council on progress toward goals and objectives. The Department uses an eligibility sheet to ensure compliance with programs, with the Director signing off on the eligibility of projects. A review of the Language Access Plan was conducted in PY20 to ensure access to programs for those not native-born and was reviewed based on 2020 Census information. The city is also reviewing its strategy for Section 3 participation to ensure compliance with HUD regulations. The city reviews its expenditure rate quarterly and proposes amendments to help it reach its statutory timeliness requirements. HUD requires no more than 1.5 years of grant funds available in the city's Treasury letter of credit on the annual test date in April.

Finally, the City maintains a list of eligible minority engineering firms it uses in the delivery of Public Improvement activities.

#### Citizen Participation Plan 91.105(d); 91.115(d)

# Describe the efforts to provide citizens with reasonable notice and an opportunity to comment on performance reports.

The Citizens Participation Plan and the Language Access Plan were both updated in the first quarter of PY20 to ensure better delivery of notice for all residents. The updated Citizen Participation Plan was formally adopted by the Bessemer City Council on October 20, 2020. The Citizen Participation Plan outlines a 15-day comment period, which will be advertised, starting on August 9, 2023, and ending on August 24, 2023.

Notice of the comment period was posted to the City's website, at City Hall and shared with local newspapers such as The Western Star.

A Public hearing and comment opportunity was afforded to residents on August 22. The city has adopted three ways of reaching residents and notifying them of public hearings and opportunities to comment on performance reports:

- Notice in a newspaper of general circulation within the city of Bessemer.
- Notice on the city's Community Development webpage.
- Posting at Bessemer City Hall.

In addition, the City is developing an email list of parties interested in receiving information on the Performance reports and other federally-sponsored activities.

The City's Economic and Community Development Department has been tasked with monitoring the progress related to engaging residents in the planning and evaluation process and will suggest edits and modifications as needed to ensure the residents of Bessemer across all classes and interests have access to comment and guide decision-making relative to programs goals and activities.

#### CR-45 - CDBG 91.520(c)

Specify the nature of, and reasons for, any changes in the jurisdiction's program objectives and indications of how the jurisdiction would change its programs as a result of its experiences.

There were no notable changes in the city's objectives in PY22.

**Does this Jurisdiction have any open Brownfields Economic Development Initiative (BEDI) grants?** No

[BEDI grantees] Describe accomplishments and program outcomes during the last year.  $\ensuremath{\mathsf{N/A}}$ 

#### CR-58 – Section 3

Identify the number of individuals assisted and the types of assistance provided

Total Labor Hours	CDBG	HOME	ESG	HOPWA	HTF
Total Number of Activities	1	0	0	0	0
Total Labor Hours					
Total Section 3 Worker Hours					
Total Targeted Section 3 Worker Hours					

Qualitative Efforts - Number of Activities by Program	CDBG	HOME	ESG	HOPWA	HTF
Outreach efforts to generate job applicants who are Public					
Housing Targeted Workers					
Outreach efforts to generate job applicants who are Other					
Funding Targeted Workers.					
Direct, on-the job training (including apprenticeships).					
Indirect training such as arranging for, contracting for, or					
paying tuition for, off-site training.					
Technical assistance to help Section 3 workers compete					
for jobs (e.g., resume assistance, coaching).					
Outreach efforts to identify and secure bids from Section 3					
business concerns.					
Technical assistance to help Section 3 business concerns					
understand and bid on contracts.					
Division of contracts into smaller jobs to facilitate					
participation by Section 3 business concerns.					
Provided or connected residents with assistance in seeking					
employment including: drafting resumes, preparing for					
interviews, finding job opportunities, connecting residents					
to job placement services.					
Held one or more job fairs.					
Provided or connected residents with supportive services					
that can provide direct services or referrals.					
Provided or connected residents with supportive services					
that provide one or more of the following: work readiness					
health screenings, interview clothing, uniforms, test fees,					
transportation.					
Assisted residents with finding child care.					
Assisted residents to apply for, or attend community					
college or a four year educational institution.					
Assisted residents to apply for, or attend					
vocational/technical training.					
Assisted residents to obtain financial literacy training					
and/or coaching.					
Bonding assistance, guaranties, or other efforts to support					
viable bids from Section 3 business concerns.					

#### Table 8 – Total Labor Hours

Provided or connected residents with training on			
computer use or online technologies.			
Promoting the use of a business registry designed to			
create opportunities for disadvantaged and small			
businesses.			
Outreach, engagement, or referrals with the state one-			
stop system, as designed in Section 121(e)(2) of the			
Workforce Innovation and Opportunity Act.			
Other.			

Table 9 – Qualitative Efforts - Number of Activities by Pro	ogram
	·8·∞…

#### Narrative

The city undertook a resurfacing project in FY22, which would qualify under Section 3. Based on City policy regarding CDBG and Section 3, the contractor was notified of its obligations under Section 3 and such clauses were included in the contract. However, there were no new hires for the project, therefore no Section 3 labor hours or targeted hours were recorded. The Bessemer Housing Authority was awarded a \$1.5 million Youthbuild grant in FY22 and began offering training to at least 13 participants, but had began discussions with the City to identify additional participants. Three public housing residents received technical assistance from the City under a microenterprise program using CDBG-CV funds in PY22.

## Attachment

## City of Bessemer(AL) FY22 PR-26

Office of Community Planning and Development	DATE	08-25-2
U.S. Department of Housing and Urban Development	TIME:	10:3
* Integrated Disbursement and Information System	PAGE:	
PR26 - CD8G Financial Summary Report		
Program Year 2022		
BESEMER . AL		
BEXEMPER , M		
RT I: SUMMARY OF COBG RESOURCES UNEXPENDED COBG FUNDS AT END OF PREVIOUS PROGRAM YEAR	288,664.02	
ENTITLEMENT GRANT	577,638.00	
SURPLUS URBAN RENEWAL	0.00	
SECTION 108 GUARANTEED LOAN FUNDS	0.00	
CURRENT YEAR PROGRAM INCOME	560,999.37	
8 CURRENT YEAR SECTION 108 PROGRAM INCOME (FOR SI TYPE)	0.00	
PUNDS RETURNED TO THE LINE-OF-CREDIT	0.00	
a FUNDS RETURNED TO THE LOCAL CD8G ACCOUNT	208,455.67	
ADJUSTMENT TO COMPUTE TOTAL AVAILABLE	0.00	
TOTAL AVAILABLE (SUM, LINES 01-07)	1,635,767.06	
RT II: SUMMARY OF CDBG EXPENDITURES		
DISBURSEMENTS OTHER THAN SECTION 108 REPAYMENTS AND PLANNING/ADMINISTRATION	1,249,936.87	
ADJUSTMENT TO COMPUTE TOTAL ANOUNT SUBJECT TO LOW/MOD BENEFIT	32,226.40	
AMOUNT SUBJECT TO LOW/MOD BENEFIT (LINE 09 + LINE 10)	1,282,163.27	
DISBURSED IN IDIS FOR PLANNING/ADMINISTRATION DISBURSED IN IDIS FOR SECTION 108 REPAYMENTS	86,505.51	
ADJUSTMENT TO COMPUTE TOTAL EXPENDITURES TOTAL EXPENDITURES (SUM, LINES 11-14)	0.00	
UNEXPENDED BALANCE (LINE 08 - LINE 15)	2,565,998.78	
IRT III: LOWMOD BENEFIT THIS REPORTING PERIOD	201,090.20	
EXPENDED FOR LOW/MOD HOUSING IN SPECIAL AREAS	0.00	
EXTENDED FOR LOW/MOD MULTI-UNIT HOUSING	0.00	
DISBURSED FOR OTHER LOWMOD ACTIVITIES	1.249.936.87	
ADJUSTNENT TO COMPUTE TOTAL LOW/MOD CREDIT	8.00	
TOTAL LOWINGO CREDIT (SUM, LINES 17-20)	1.249,936.87	
PERCENT LOW/MOD CREDIT (LINE 21/LINE 11)	97.49%	
W/MOD BENEFIT FOR MULTI-YEAR CERTIFICATIONS		
PROGRAM YEARS(PY) COVERED IN CERTIFICATION	PY: 2022 PY: PY:	
CUMULATIVE NET EXPENDITURES SUBJECT TO LOW/MOD BENEFIT CALCULATION	1,249,936.87	
CUMULATIVE EXPENDITURES BENEFITING LOW/MOD PERSONS	1,249,936.87	
PERCENT BENEFIT TO LOW/MOD PERSONS (LINE 25/LINE 24)	100.00%	
IRT IV: PUBLIC SERVICE (PS) CAP CALCULATIONS		
DISBURSED IN IDIS FOR PUBLIC SERVICES	0.00	
: PS UNLIQUIDATED OBLIGATIONS AT END OF CURRENT PROGRAM YEAR	0.00	
PS UNLIQUIDATED OBLIGATIONS AT END OF PREVIOUS PROGRAM YEAR	0.00	
ADJUSTMENT TO COMPUTE TOTAL PS DELIGATIONS	0.00	
TOTAL PS OBLIGATIONS (LINE 27 + LINE 28 - LINE 29 + LINE 30)	0.00	
ENTITLEMENT GRANT	577,638.00	
PRIOR YEAR PROGRAM INCOME	516,579.57	
ADJUSTMENT TO COMPUTE TOTAL SUBJECT TO PS CAP	0.00	
TOTAL SUBJECT TO PS CAP (SUM, LINES 32-34)	1,094,217.57	
PERCENT FUNDS OBLIGATED FOR PS ACTIVITIES (LINE 3J/LINE 25) IRT V: PLANNING AND ADMINISTRATION (PA) CAP	0.00%	
	PT 505 51	
DISBURSED IN IDIS FOR PLANNING/ADMINISTRATION PA UNLIQUIDATED OBLIGATIONS AT END OF CURRENT PROGRAM YEAR	86,505.51	
PA UNLIQUEATED OBLIGATIONS AT END OF CORRENT PROGRAM YEAR PA UNLIQUEATED OBLIGATIONS AT END OF PREVIOUS PROGRAM YEAR	0.00	
ADJUSTNENT TO COMPUTE TOTAL PA DELIGATIONS	0.00	
TOTAL PA CELIGATIONS (LINE 37 + LINE 38 - LINE 39 +LINE 40)	86,506,51	
ENTITLEMENT GRANT	80,909.51 577,638.00	
CURRENT YEAR PROGRAM INCOME	560,999.37	
ADJUSTMENT TO COMPUTE TOTAL SUBJECT TO PA CAP	900,999.37	
TOTAL SUBJECT TO PA CAP (SUM, LINES 42-44)	1.138.637.37	
PERCENT FUNDS OBLIGATED FOR PA ACTIVITIES (LINE 41A, INE 45)	7.60%	

28 M.	Office of Community Planning and Development	DATE:	08-25-23
2 diala 3	U.S. Department of Housing and Urban Development	TIME:	10:35
1 x 1 x 3	Integrated Disbursement and Information System	PAGE:	2
3	PR26 - CD8G Financial Summary Report		
	Program Year 2022		
	BESSEMER , AL		

#### LINE 17 DETAIL: ACTIVITIES TO CONSIDER IN DETERMINING THE AMOUNT TO ENTER ON LINE 17

No data returned for this view. This might be because the applied filter excludes all data.

#### LINE 18 DETAIL: ACTIVITIES TO CONSIDER IN DETERMINING THE AMOUNT TO ENTER ON LINE 18

No data returned for this view. This might be because the applied filter excludes all data.

#### LINE 19 DETAIL: ACTIVITIES INCLUDED IN THE COMPUTATION OF LINE 19

Plan	IDIS	IDIS	Voucher	Activity Name	Matrix	National	
Year	Project	Activity	Number		Code	Objective	Drawn Amount
2022	6	611	6725871	CDBG Resurfacing #1	03K	LMA	\$25,400.00
2022	6	611	6725873	CDBG Resurfacing #1	03K	LMA	\$8,200.00
2022	6	611	6725874	CDBG Resurfacing #1	03K	LMA	\$38,240.00
2022	6	611	6735611	CDBG Resurfacing #1	03K	LMA	\$11,362.05
2022	6	611	6738521	CDBG Resurfacing #1	03K	LMA	\$406,094.26
2022	6	611	6739278	CDBG Resurfacing #1	03K	LMA	\$41,041.00
2022	6	611	6748361	CDBG Resurfacing #1	03K	LMA	\$44,000.00
2022	6	611	6748879	CDBG Resurfacing #1	03K	LMA	\$208,465.67
2022	6	611	6749087	CDBG Resurfacing #1	03K	LMA	\$184,599.85
2022	6	611	6769775	CDBG Resurfacing #1	03K	LMA	\$79,590,35
					03K	Matrix Code	\$1,046,993.21
2022	3	607	6674502		14A	LMH	\$8,300.00
2022	3	608	6679226		14A	LMH	\$9,260.00
2022	3	609	6679229		14A	LMH	\$8,500.00
2022	3	610	6691619		14A	LMH	\$6,650.00
2022	3	612	6725840		14A	LMH	\$10,850.00
2022	3	613	6734104		14A	LMH	\$10,000.00
2022	3	614	6731896		14A	LMH	\$7,600.00
2022	3	618	6735249		14A	LMH	\$5,850.00
2022	3	619	6741108		14A	LMH	\$9,700.00
2022	3	620	6740900		14A	LMH	\$8,700.00
2022	3	621	6744429		14A	LMH	\$9,000.00
2022	3	621	6764456		14A	LMH	\$850.00
2022	3	622	6757452		14A	LMH	\$6,500.00
2022	3	623	6758684		14A	LMH	\$11,585.00
					14A	Matrix Code	\$114,315.00
2022	2	617	6735616	HOUSING DELIVERY COSTS	14H	LMH	\$61,423.20
2022	2	617	6747277	HOUSING DELIVERY COSTS	14H	LMH	\$6,465.60
2022	2	617	6753985	HOUSING DELIVERY COSTS	14H	LMH	\$3,232.80
2022	2	617	6753991	HOUSING DELIVERY COSTS	14H	LMH	\$130.80
2022	2	617	6780415	HOUSING DELIVERY COSTS	14H	LMH	\$9,698.40
					14H	Matrix Code	\$80,950.80
2021	4	596	6655115	LEAD TESTING	141	LMH	\$27.86
2021	4	596	6679199	LEAD TESTING	148	LMH	\$850.00
2021	4	596	6679200	LEAD TESTING	141	LMH	\$850.00
2021	4	596	6679202	LEAD TESTING	148	LMH	\$850.00
2021	4	596	6689843	LEAD TESTING	141	LMH	\$850.00
2021	4	596	6699083	LEAD TESTING	141	LMH	\$850.00
2021	4	596	6708025	LEAD TESTING	148	LMH	\$3,400.00
					141	Matrix Code	\$7,677.86
Total						_	\$1,249,935.87

LINE 27 DETAIL: ACTIVITIES INCLUDED IN THE COMPUTATION OF LINE 27

and the	Office of Community Planning and Development	DATE:	08-25-23
2 data 3	U.S. Department of Housing and Urban Development	TIME:	10:35
1 x 1 x 3	Integrated Distursement and Information System	PAGE:	3
S. 1. 1	PR26 - CDBG Financial Summary Report		
The second	Program Year 2022		
	BESSEMER AL		

No data returned for this view. This might be because the applied filter excludes all data.

#### LINE 37 DETAIL: ACTIVITIES INCLUDED IN THE COMPUTATION OF LINE 37

Plan Year	IDIS Project	IDIS Activity	Voucher Number	Activity Name	Matrix Code	National Objective	Drawn Amount
2020	4	578	6674802	ADMINSTRATION	21A		\$2,310.00
2020	4	578	6674804	ADMINISTRATION	21A		\$209.00
2020	4	578	6674805	ADMINSTRATION	21A		\$2,550.56
2020	4	578	6674808	ADMINISTRATION	21A		\$54.67
2020	4	578	6674809	ADMINSTRATION	21A		\$195.85
2020	4	578	6674810	ADMINSTRATION	21A		\$225.50
2020	4	578	6679216	ADMINSTRATION	21A		\$93.62
2020	4	578	6682600	ADMINSTRATION	21A		\$311.38
2020	4	578	6682601	ADMINSTRATION	21A		\$488.00
5050	4	578	6683599	ADMINSTRATION	21A		\$576.80
2020	4	578	6683600	ADMINSTRATION	21A		\$422.60
2020	4	578	6683605	ADMINSTRATION	21A		\$99.40
2022	8	615	6735617	PROGRAM ADMINISTRATION	21A		\$54,176.80
2022	8	615	6741037	PROGRAM ADMINISTRATION	21A		\$15.00
2022	8	615	6741069	PROGRAM ADMINISTRATION	21A		\$197.12
2022	8	615	6741070	PROGRAM ADMINISTRATION	21A		\$346.50
2022	8	615	6741071	PROGRAM ADMINISTRATION	21A		\$85.05
2022	8	615	6741073	PROGRAM ADMINISTRATION	21A		\$63.27
2022	8	615	6745753	PROGRAM ADMINISTRATION	21A		\$300.00
2022	8	615	6745755	PROGRAM ADMINISTRATION	21A		\$98.56
2022	8	615	6745757	PROGRAM ADMINISTRATION	21A		\$259.87
2022	8	615	6745758	PROGRAM ADMINISTRATION	21A		\$55.79
2022	8	615	6747275	PROGRAM ADMINISTRATION	21A		\$5,864.00
2022	8	615	6748151	PROGRAM ADMINISTRATION	21A		\$244.00
2022	8	615	6748153	PROGRAM ADMINISTRATION	21A		\$660.00
2022	8	615	6753900	PROGRAM ADMINISTRATION	21A		\$354.00
2022	8	615	6753983	PROGRAM ADMINISTRATION	21A		\$2,932.00
2022	8	615	6757509	PROGRAM ADMINISTRATION	21A		\$720.00
2022	8	615	6757511	PROGRAM ADMINISTRATION	21A		\$98.56
2022	8	615	6766583	PROGRAM ADMINISTRATION	21A		\$250.80
2022	8	615	6777653	PROGRAM ADMINISTRATION	21A		\$300.00
2022	8	615	6780416	PROGRAM ADMINISTRATION	21A		\$11,728.00
2022	8	615	6799596	PROGRAM ADMINISTRATION	21A		\$212.80
					21A	Matrix Code	\$86,505.51
Total						-	\$86,505.51

## PR-26 CDBG-CV

	Office of Community Planning and Development	DATE:	08-22-23
al du 🌯	U.S. Department of Housing and Urban Development	TIME:	14:12
	Integrated Disbursement and Information System	PAGE:	1
	PR26 - CDBG-CV Financial Summary Report		
	BESSEMER , AL		
CHOAN DIVELORS	DESIGNER, AC		
ART I: SUMMARY OF CDBG-CV RE	SOURCES		
CDBG-CV GRANT			521,118
FUNDS RETURNED TO THE LINE-			(
FUNDS RETURNED TO THE LOCA	L CDBG ACCOUNT		(
TOTAL COBG-CV FUNDS AWARDE	D		521,11
RT II: SUMMARY OF CDBG-CV EX	PENDITURES		
DISBURSEMENTS OTHER THAN S	SECTION 108 REPAYMENTS AND PLANNING/ADMINISTRATION		516,48;
DISBURSED IN IDIS FOR PLANNIN	(G/ADMINISTRATION		(
DISBURSED IN IDIS FOR SECTION	N 108 REPAYMENTS		(
TOTAL EXPENDITURES (SUM, LIN	IES 05 - 07)		516,482
UNEXPENDED BALANCE (LINE 04	- LINE8)		4,63
RT III: LOWMOD BENEFIT FOR TH	E CDBG-CV GRANT		
EXPENDED FOR LOW/MOD HOUS	SING IN SPECIAL AREAS		
EXPENDED FOR LOW/MOD MULT	I-UNIT HOUSING		(
DISBURSED FOR OTHER LOW/MC	DD ACTIVITIES		401,48
TOTAL LOW/MOD CREDIT (SUM, I	LINES 10 - 12)		401,48
AMOUNT SUBJECT TO LOW/MOD	BENEFIT (LINE 05)		516,48
PERCENT LOW/MOD CREDIT (LIN	E 13/LINE 14)		77.7
RT IV: PUBLIC SERVICE (PS) CAL	CULATIONS		
DISBURSED IN IDIS FOR PUBLIC	SERVICES		401,48
CDBG-CV GRANT			521,118
PERCENT OF FUNDS DISBURSED	FOR PS ACTIVITIES (LINE 16/LINE 17)		77.0
RT V: PLANNING AND ADMINIST	RATION (PA) CAP		
DISBURSED IN IDIS FOR PLANNIN	(G/ADMINISTRATION		(
CDBG-CV GRANT			521,118
PERCENT OF FUNDS DISBURSED	FOR PA ACTIVITIES (LINE 19/LINE 20)		0.0

1510EN6 (Ds	Office of Community Planning and Development	DATE:	08-22-23
al di la Barra	U.S. Department of Housing and Urban Development	TIME:	14:12
	Integrated Disbursement and Information System	PAGE:	2
	PR26 - CDBG-CV Financial Summary Report		
The second second	BESSEMER , AL		
BAN DEVENO			

LINE 10 DETAIL: ACTIVITIES TO CONSIDER IN DETERMINING THE AMOUNT TO ENTER ON LINE 10

No data returned for this view. This might be because the applied filter excludes all data.

#### LINE 11 DETAIL: ACTIVITIES TO CONSIDER IN DETERMINING THE AMOUNT TO ENTER ON LINE 11

No data returned for this view. This might be because the applied filter excludes all data.

#### LINE 12 DETAIL: ACTIVITIES INCLUDED IN THE COMPUTATION OF LINE 12

Plan Year	IDIS Project	IDIS Activity	Voucher Number	Activity Name	Matrix Code	National Objective	Drawn Amount
2019	33	591	6531411	COB-EMERGENCY ASSISTANCE	05Q	LMC	\$27,517.11
			6531412	COB-EMERGENCY ASSISTANCE	05Q	LMC	\$36,112.21
			6553593	COB-EMERGENCY ASSISTANCE	05Q	LMC	\$46,058.81
			6590401	COB-EMERGENCY ASSISTANCE	05Q	LMC	\$44,868.71
			6590402	COB-EMERGENCY ASSISTANCE	05Q	LMC	\$28,511.21
			6603695	COB-EMERGENCY ASSISTANCE	05Q	LMC	\$49,254.66
	34	590	6592445	MEALS ON WHEELS	05A	LMC	\$17,835.43
			6614914	MEALS ON WHEELS	05A	LMC	\$7,753.37
			6628860	MEALS ON WHEELS	05A	LMC	\$25,006.61
			6662937	MEALS ON WHEELS	05A	LMC	\$13,366.34
			6698520	MEALS ON WHEELS	05A	LMC	\$15,192.69
			6718191	MEALS ON WHEELS	05A	LMC	\$35,089.77
			6746018	MEALS ON WHEELS	05A	LMC	\$54,910.23
Total							\$401,487.15

#### LINE 16 DETAIL: ACTIVITIES INCLUDED IN THE COMPUTATION OF LINE 16

Plan Year	IDIS Project	IDIS Activity	Voucher Number	Activity Name	Matrix Code	National Objective	Drawn Amount
2019	33	591	6531411	COB-EMERGENCY ASSISTANCE	05Q	LMC	\$27,517.11
			6531412	COB-EMERGENCY ASSISTANCE	05Q	LMC	\$36,112.21
			6553593	COB-EMERGENCY ASSISTANCE	05Q	LMC	\$46,058.81
			6590401	COB-EMERGENCY ASSISTANCE	05Q	LMC	\$44,868.71
			6590402	COB-EMERGENCY ASSISTANCE	05Q	LMC	\$28,511.21
			6603695	COB-EMERGENCY ASSISTANCE	05Q	LMC	\$49,254.66
	34	590	6592445	MEALS ON WHEELS	05A	LMC	\$17,835.43
			6614914	MEALS ON WHEELS	05A	LMC	\$7,753.37
			6628860	MEALS ON WHEELS	05A	LMC	\$25,006.61
			6662937	MEALS ON WHEELS	05A	LMC	\$13,366.34
			6698520	MEALS ON WHEELS	05A	LMC	\$15,192.69
			6718191	MEALS ON WHEELS	05A	LMC	\$35,089.77
			6746018	MEALS ON WHEELS	05A	LMC	\$54,910.23
Total							\$401,487.15

#### LINE 19 DETAIL: ACTIVITIES INCLUDED IN THE COMPUTATION OF LINE 19

No data returned for this view. This might be because the applied filter evoluties all data

	Office of Community Planning and Development	DATE:	08-22-23
	U.S. Department of Housing and Urban Development	TIME:	14:12
	Integrated Disbursement and Information System	PAGE:	3
	PR26 - CDBG-CV Financial Summary Report		
	BESSEMER, AL		
HOAN DEVELOP			

### **Newspaper Advertisement - Public Comment**

# Western Star

1709 3rd Avenue North, Bessemer, AL 35020

NOTICE OF 15-DAY PUBLIC COMMENT PERIOD AND PUBLIC HEARING 2022 CONSOLIDATED ANNUAL PERFORMANCE AND EVALUATION REPORT (CAPER) The City of Bessemer. Economic and Community Development Department, is preparing to submit to the U.S. Department of Housing and Jrban Development, or HUD, the Consolidated Annual Performance Evaluation Report (CAPER) for Program Year 2022 (June 1, 2022-May 31, 2023).

As a recipient of the Community Development Block Grant, or CDBG, the city is required by the Code of Federal Regulations requirements found at 24 CFR 91.520 to submit the CAPER to HUD 90 days from the end of its most recent program year. The City's CAPER will be available for public comment for a 15-day period, beginning on Wednosday, August 9, 2023, and ending on Thursday, August 24, 2023.

Copies of the CAPER will be available for review in the Economic and Community Development at Bessemer City Hall, 1700 Third Avenue North, during the hours of 9 a.m. to 4 p.m. Final public comments, either written or orad, will be accepted by no later than 3 p.m. or Thursday, August 17.

The Economic and Community Development will host two public meetings in the Multipurpose Room at City Hall on Tuesday, August 22, 2023, at 9 s.m. and 4 p.m. to discuss the CAPER and solicit additional public comment.

Comments on the CAPER can be forwarded to the City, c/o of the Economic and Community Development Department, 1700 Third Avenue North, Beasemer, AL 35020, or via email at thorris@beasemeval.org. Oral comments will also be accepted by calling the department at 205-424-4060 between the hours of 9 a.m. and 4 p.m.

Persons needing special assistance (such as translated materials) or a reasonable accommodation to provide comments during the public meeting are saked to contact the department by Thursday, August 17, 2023. Western Star

August 11 & 18, 2023

#### PROOF OF PUBLICATION

#### State of Alabama Jefferson County

Before me, Arline Duncan, a notary, in and for said \$tate and County above listed. personally appeared Breana Burt, who, by me duly sworn, deposes and says that:

"Western Star."

The newspaper published the attached legal notice in the issue(s) of: August 11 & 18, 2023. The sum charged for the publication was \$212.80. The sum charged by the newspaper for said publication does not exceed the lowest classified rate paid by commercial customers for an advertisement of similar size and frequency in the same newspaper in which public notices appear.

There are no agreements between the newspaper and the officers or attorneys charged with the duty of placing legal advertising notices whereby any advantage, gain or profit accrues to said officers or attorneys."

Brana But

Breana Burt

Swom to and subscribed to me this the 19th day of August, 2023

Arline Duncan My Commission Explose March 12, 2025



### NEWS

Mayor Front Brooth and dob a manal lumbean with the Mover Front Brooth and the Fig. Box, PIA, FIG. and PTBD precidents of the hearthful allotings Carden of Mayor Brooten any to holde bits interface and the index is barbane in a wave constrained by a subtraction of the second heart is easily a barbane in the Short A. Burbane Improve and the second second and their sub-takes barbane in the second heart is allot in Burbane in the Short A. Burbane in the second heart is allot in the Short A. Burbane in the second heart is allot in the second heart is second heart is allowed by Diable's the second heart is allowed and the second heart is second heart in the second heart is allowed heart in the second particular and second heart is allowed. On Feeder 1976 Diable's leases and second milled to Anapley and when the Heart Short A. Burbane appreciate our particle when an allowed and an and the second of a second second heart and the second second heart is allowed barbane and second second heart is and the second heart and the second and the second of a second heart the Heart Short and and the second of the second heart and the second and the second of the second heart and the second and the second of the second heart the Heart Carbon and barbane appreciate and second Source Moon (Of Source) heart . Mark Short Short Short .



### ALABAMA LEGAL JOURNAL

Mequent for Proposels	Public	Public Notice		Sharttin Sala		
		WAINY MAN H	Court Court Mars	0*1** '* W/A*-#/F		
CTVM ROL WAR CAMPANIA		General With	Breatly, 2001141	bud at attached		
h betreas to be have to	CONDILIONTED	willing at the bar	34-art r. 20001141	K Máskara a		
A Kara a		I d Overary Dont-	ATTER DANTE	ni r cak zm k		
Last and Charles Body Mark All Sta presents pand 1. The set free black part and the back of the set free black part and the back of the set of the back refer back	CAT & ANNUEL PETTOR	CONTRACTOR	A TANKA CONT			
part date of bally bands over the 2021 of	Came exiline source		217 DOM: 405 C	FRANK FAIL FAIL		
		Laurages a safet	of Alberta and to the	ROMORCERE D'STR- K, of Merilen and Car		
Lastweight (26 "Mar. And a side, 6 auf - Allin Wards of Stancel 2004)		the stand and Al	Charlest course I or	d sput 377, narg		
	Le the Carde and De	be mastith re ber	CX 1:10	A		
Avera Sarden en and ar a de altre Actual de la communicación de la companya de la companya Actual de la companya de la companya de la companya actual de la companya de la companya de la companya actual de la companya de la companya de la companya actual de la companya de la companya de la companya actual de la companya de la companya de la companya actual de la companya de la companya de la companya actual de la companya de la companya de la companya actual de la companya de la companya de la companya de la companya de la companya actual de la companya de la c	De. SAL STE UA. De.	Ar pr412.	CATLENDING MORES	MWY CANALE AN		
ted.de. Prem r im faust		11. Man	E OR MIL			
A provide 2014 Martin das pages - ages 1 3-00 base stands for the pro- training to the stand for the pro- training to the stand stands be pro- training to the stand stands by the base topics of the stand stands by the stand stands by the base topics of the stand stands by the stand stands by the base topics of the stand stands by the base topics of the stand stand stands by the stand sta	A VE ALY AN AVAILUSE	DATE FOR PORTA	Code 78106. 079	Ab X25		
widden as free to pr	NIX COLOR DE LA COLOR	part for a set water		Sallan .		
fabiorat vote mit 'n Antabil		ITTO AT SAAD	LECH.IL.V.	Louis Miller		
an a Piere			Lassication and	NORTH ANGLE ID		
A-JAIR & 19997- 411 - A M 2 11		ber a dia da sa th	Lot A h Al b	•Cı		
to a maked at CREDIT Star to and an aff an Astalia SCA throws to warm to Warment		Ipak mara	3400077781444	30 343 536		
shows of the second to the Transfer T			Coul Case Marr	1144.19.194.1.1		
Fr data & printer a the Store of the	C. Faird the state		BAR CHARGE-	MT-101 8.18**		
harmherti Narbi 231	> OR \$1/20 IS LA	Development Demis	300-72 Ether#1 #			
ALC For there broke \$22	O Sho Mr ha me r		2301.0471	du disa Abr		
			the trial facts retains	Se ta vien s'as Estrance GE 100		
Public Notice	HE REAL FRANCE	A LANDOWAY	CAC THE HELDER	EPHERIC OF LV		
HOTHER TO UN TH		AN MAR IN AVELTIM IN	C Pr Deimitei C.e.	b in sel		
Constructed of Some a sufficient sal	mad manufactures damas	to hat - dama inp		4. 4 A.M.		
BURNASS AND THE PARTY AND THE			141 m 3. s 7. s 7. 17 mm	AZ. 26'L CE HEI		
	t-P Subicities		by un committed binnes its enough of	ward 250 som br		
Bragen (TTP) States a./	Today:	at wirave weath				
Arens ( yard No. 10 a val 1/ 1	NIN C+1205424.7927	100100 all/1027 T TA	ALCONTRAD.	PROPERTY AND		
In Acre & Louit Man & Il Mar	-	halippe hi a rh	the statement of	Une laterar		
HAR S CORPORED STATES A	C. SV # 516	ward and wards	CENERA-DEST -D			
and infrare Auditors. do at a with		espanied with man-	They beat a to			
14 b	A 17 14		I he a safe h.	Totals and		
HIL STY SEAD ADDRESS		115-2-31	*	>1-23		
Fr XX-XX 2475- Kelenbroken						
die Teresokior Araf. Secolo Internet in pro- pile of a		BIDS FOR	CUSTODIAL	SERVICES		
stat	Cural Sala Soluti	1		(here where where the		
Gradit Germania		A				
RFO		0.00.00143	Los Los	Press Altron		
ECS-2023-823-4		Detter Carlet S	(AT) 10 1	CU 122-199187		
	2		. rama and			
INFPOS		a and some an an andre salph of the damb had bet at a. F				
ARCHITECT	<ul> <li>a shell sources also where any high of the database before is all assumed as the end of the starting of the starting of the starting Assignment for the starting of the starting</li></ul>					
but with a build of the area of the						
Estimate Cap Sound of the owner of the service response whether of Englands to come a tractions. All does not a start all responses care		Shot do the market from with who				
egentere el legére faire a	bit fard fact fact					
GUILD WITH REPAIR TO THE GROUP MEAN AND A DO HERE REPAIR AND ADD AND A	Dealant of by arbit of a state of					
ACCURENCE ACCOUNTY	Star ba	arbeauly =	100 N 101			
	i a mus	a de Gerenter eles i	N.a.13			
	End NORD and Index of the board deleter					
Arg. extra data blas. (3)	A 19 . A STAR AT A SALE AT STAR A SALE AT TO ALL ALL DATA TO ALL A SALE AT STAR A SALE AT TO ALL ALL DATA TO ALL A SALE AT THE ALL ALL ALL AND ALL ALL ALL ALL ALL ALL ALL ALL ALL ALL			PAR-STO NAMES		
COCONTECTION CONTRACTOR	THE REAL TRAVIEW OF THE ACCOUNTS AND AND A TRAVIEW OF A DATA AND AND AND AND AND AND AND AND AND AN			(glasses) and a second any destine area if a 100 factors gap by gapti in the factors of the second second for the second s		
S CT. WY ANT STOTAL STOTAL	eren side . (%) prefer in stre anne della bite Wateria					
		- Branis Ister	a	Santa & Loss		
Auas behada .f. saister	Constantes ave.	A		ID WATAS		
Norman and Articles and a soft constraint of any base with the product of Property constraints on an information from the constraint pair in a soft	Labor of		density of sector 1	· · · · · ·		

Community Develop-ment Block Grant, or CDBG, the city is re-quired by the Code of 90 days from the end of Its most recent program year. The City's CAPER will be available for pub-lic comment for a 15-day period, beginning on Wednesday, August 5, 2023, and ending on 5, 2023, and ending on Federal Regulations requirements found at 24 CFR 91.520 to aub-(CAPER) The City of Bessemer, Economic and Commu-nity Development De-2023. view in the Economic will be available for rea, 2023, and ending on Thursday, August 24, 31, 2023). 2022 (Juna 1, 2022-May ed Annuel Performance Evaluation Report (CA-PER) for Program Year HUD, CONSOLIDATED ANNUAL PERFOR-MANCE AND EVAL-UATION REPORT and Community Devel mit the CAPER to HUD partment of Housing and pertment, is preparing to submit to the U.S. De-Urban PUBLIC COMMENT Copies of the CAPER As a recipient of the ERIOD AND PUB. ala a Development, or Consolidat-**Public Notice** 4 p.m. Persons needing s Development Depart-overt, 1700 Third Ave-nue North, Bessemer, AL 35020, or via email at thords@bessemer-al.org. Cral comments will also be accepted by calling the department at 205-424-4060 between the hours of 9 a.m. and The Economic and Community Develop-ment will host two public meetings in the Multipur-pose Room at City Hall on Tuesday, August 22. 2023, at 9 a.m. and 4 enue North, during the hours of 9 a.m. to 4 p.m. Final public comments, either written or oral, will be accepted by no fater than 3 p.m. on Thursday, August 17. The Economic and department by Thursday, August 17, 2023. Western Star August 11 & 18, 2023 PER can be forwarded to the City two of the Eco-nomic and Community Development Departcial assistance (such ee translated materiels) or a tion to provide comments during the public meeting are asked to contact the reasonable accommodaal public comment p.m. to discuss the CA-PER and solicit addition-City Hall, ppment Comments on the CAat Bessei 1700 Third Bessemen з \$ Speł N

### **Website Posting - Public Comment**


#### NOTICE OF 15 DAY PUBLIC COMMENT PERIOD AND PUBLIC HEARING 2022 CONSOLIDATED ANNUAL PERFORMANCE AND EVALUATION REPORT (CAPER)

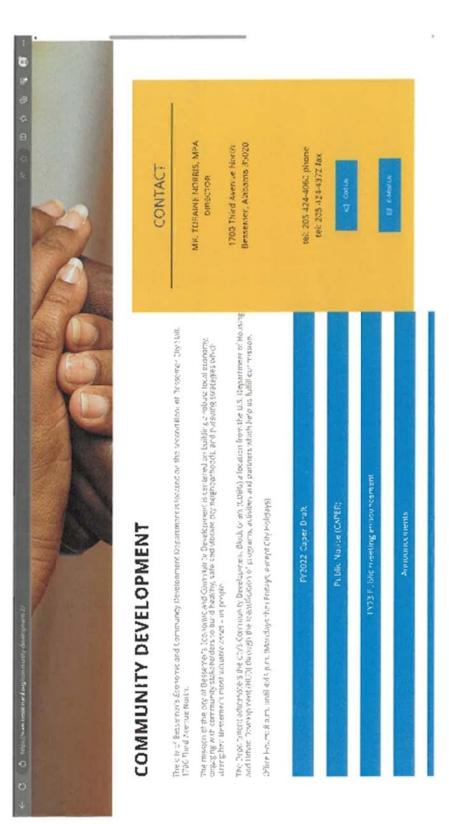
The City of Bessemer, Economic and Community Development Department, Is preparing to submit to the U.S. Department of Housing and Urban Development, or HUD, the Consolidated Annual Performance Evaluation Report (CAPER) for Program Year 2022 (June 1, 2022-May 31, 2023).

As a recipiert of the Community Development Ricck Grant, or COBG, the city is required by the Code of Federal Regulations requirements found at 24 CFR 91.520 to submit the CAPER to HUD 90 days from the end of its most recent program year. The City's CAPER will be available for public comment for a 15-day period, beginning on Wednesday, August 9, 2023, and ending on Thursday, August 24, 2023. Copies of the CAPER will be available for review in the Economic and Community Development at Bessemer City Hall, 1700 Third Avenue North, during the Hours of 9 a.m. to 4 p.m. Final public comments, either written or or al, will be accepted by no later than 3 p.m. on Thursday, August 17. The Economic and Community Development will host two public meetings in the Mult'purpose Room at City Hall on Tuesday, August 22, 2023, at 9 a.m. and 4 p.m. to discuss the CAPER and solicit additional public comment.

Comments on the CAPER can be forwarded to the City, c/o of the Economic and Community Development Department, 1700 Third Avenue North, Bessemer, AL 35020, or via email at <u>Inorris@bessemerel.org</u>. Oral comments will also be accepted by calling the department at 205-424-4060 between the hours of 9 a.m. and 4 p.m.

Persons needing special assistance (such as translated materials) or a reasonable accommodation to provide comments during the public meeting are asked to contact the department by Thursday, August 17, 2023.






**CAPER Cover page** 

### CITY OF BESSEMER CONSOLIDATED ANNUAL PERFORMANCE AND EVALUATION REPORT (CAPER)

2022



OMB Control No: 2506-0117 (exp. 09/30/2021)

CAPER